Guanjun Shen

Institute for Coastal and Quaternary Studies, Nanjing Normal University, Nanjing 210097, P. R. China. E-mails: gjshen@njnu.edu.cn; clzhou@njnu.edu.cn

Wei Wang

Natural History Museum of Guangxi Zhuang Autonomous Region, Nanning 530012, P. R. China. E-mail: wangwei@public.nn.gx.cn

Qian Wang

Institute of Vertebrate Paleontology and Paleoanthropology, Academia Sinica, Beijing 100044, P. R. China. E-mail: wangq@anatomy.wits.ac.za

Jianxin Zhao & Kenneth Collerson

Department of Earth Sciences, University of Queensland, Brisbane QLD 4072, Australia. E-mails: j.zhao@earthsciences.uq.edu.au; k.collerson@mailbox.uq.edu.au

Chunlin Zhou

Institute for Coastal and Quaternary Studies, Nanjing Normal University, Nanjing 210097, P. R. China. E-mails: gjshen@njnu.edu.cn; clzhou@njnu.edu.cn

Phillip V. Tobias

The Sterkfontein Research Unit, School of Anatomical Sciences, University of Witwatersrand, Johannesburg 2193, South Africa. E-mail: tobiaspv@anatomy.wits.ac.za

Received 24 January 2002 Revision received 21 July 2002 and accepted 9 September 2002

Keywords: Liujiang hominid, U-series dating, Speleothem calcite, Origin of modern humans.

U-Series dating of Liujiang hominid site in Guangxi, Southern China

It has been established that modern humans were living in the Levant and Africa ca. 100 ka ago. Hitherto, this has contrasted with the situation in China where no unequivocal specimens of this species have been securely dated to more than 30 ka. Here we present the results of stratigraphic studies and U-series dating of the Tongtianyan Cave, the discovery site of the Liujiang hominid, which represents one of the few well-preserved fossils of modern Homo sapiens in China. The human fossils are inferred to come from either a refilling breccia or a primarily deposited gravel-bearing sandy clay layer. In the former case, which is better supported, the fossils would date to at least ~68 ka, but more likely to ~111–139 ka. Alternatively, they would be older than ~ 153 ka. Both scenarios would make the Liujiang hominid one of the earliest modern humans in East Asia, possibly contemporaneous with the earliest known representatives from the Levant and Africa. Parallel studies on other Chinese localities have provided supporting evidence for the redating of Liujiang, which may have important implications for the origin of modern humans.

© 2002 Elsevier Science Ltd. All rights reserved.

Journal of Human Evolution (2002) **43**, 817–829 doi:10.1053/jhev.2002.0601 Available online at http://www.idealibrary.com on **IDE**

0047-2484/02/120817+13 \$35.00/0

© 2002 Elsevier Science Ltd. All rights reserved.



Introduction

The Liujiang hominid site, or the cave of Tongtianvan, is located in a Permian limestone hill ~ 16 km south of Liuzhou City in southern China's Guangxi Zhuang Autonomous Region (24°10'59"N, 109°25'56"E) (Figure 1). In 1958, while digging the deposits in the cave for fertilizer, workers from the nearby Xinxin Farm found an almost complete human skull and several pieces of postcranial bones. Great care was taken by the head of the farm, who collected the fossils and immediately informed the Institute of Vertebrate Paleontology and Paleoanthropology, Academia Sinica, of the important discovery (Woo, 1959; Pei, 1965).

The human skeleton was identified as one of the earliest representatives of modern *Homo sapiens* in East Asia and attributed to the Late Pleistocene (Woo, 1959). Mammalian fossils recovered from the same cave include *Pongo* sp., *Ailuropoda melanoleuca fovealis, Rhinoceros sinensis, Stegodon orientalis, Megatapirus augustus, Sus* sp. etc., forming a typical Late Pleistocene *Ailuropoda–Stegodon* fauna commonly found in southern China (Pei, 1965; Huang, 1979). No trace of human cultural remains has been discovered in the cave.

For about 20 years, the origin of modern humans has been the subject of an intensive debate between exponents of two major competing hypotheses, multiregional origins (e.g., Wolpoff et al., 1984; Wu, 1999; Wolpoff et al., 2001) vs. "recent out of Africa" (e.g., Stringer, 1988, 1994, 2000). The accurate dating of relevant finds is basic to addressing this controversial topic. With new and refined dating techniques (Wintle, 1996), important changes regarding the chronology of modern H. sapiens have been made over the past two decades (Grün & Stringer, 1991). As an example, the antiquity of Qafzeh and Skhul in the Levant more than doubled, from the \sim 40 ka previously estimated based on morphological and archaeological evidence, to ~90–120 ka using thermoluminescence (TL) dating of burnt flints (Valladas et al., 1988; Mercier et al., 1993) and electron spin resonance (ESR) dating of tooth enamel (Schwarcz et al., 1988; Stringer et al., 1989).

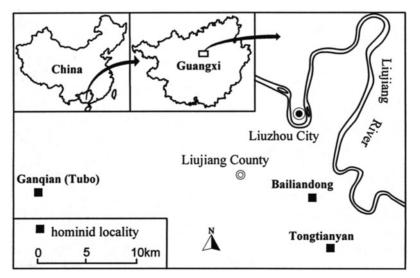


Figure 1. Map showing location of Tongtianyan Cave, the site of the Liujiang hominid, and the nearby hominid localities of Bailiandong and Ganqian Caves discussed in the text.

The redating of the Levantine hominids bolstered the out-of-Africa hypothesis, which was further supported by early dates on Border Cave (Grün *et al.*, 1990*a*) and Klasies River Mouth Cave (Grün *et al.*, 1990*b*) in South Africa.

In contrast, only a small proportion of the relevant sites in China has been numerically dated. Classical ¹⁴C and U-series determinations on fossil materials remain the most utilized chronometers, but both are of limited reliability (Taylor, 1996; Rae et al., 1989). It is possible that the Chinese fossil record may suffer from a compressed chronology (Shen & Wang, 2000), just as their European and Levantine counterparts did more than a decade ago (Grün & Stringer, 1991). For finds in China to be compared on equal terms, a re-study with well-established dating techniques is needed.

As one of the few well-preserved fossil representatives of modern H. sapiens in China, the chronology of the Liujiang hominid is important for reconstructing the history of recent human evolution. Previously, while conventional ¹⁴C dating of the site gave ages of 2.9 ± 0.1 ka and >40 ka for the capping and the second flowstone layers respectively, ²³⁰Th/²³⁴U dating on the latter yielded an age of 67^{+6}_{-5} ka, possibly marking the minimum age of the hominid remains (Yuan et al., 1986). Five mammalian teeth were also analyzed, giving basically concordant ²³⁰Th/²³⁴U and ²³¹Pa/²³⁵U ages ranging from 95 to 227 ka (Yuan et al., 1986). However, as the stratigraphic contexts of both the calcite and fossil samples had not been verified, and as the appearance of modern H. sapiens in China has generally been regarded as being younger than 40 or 50 ka (Wu, 1989), the dates obtained by Yuan and colleagues, especially those from fossil teeth, have been largely overlooked. Thus, the most frequently cited age for the Liujiang hominid is ~ 20 ka, inferred from the ¹⁴C dating of the morphologically similar Minatogawa remains of Japan (Stringer, 1988; Wu, 1988; Brown, 1998; Rightmire, 1998; Jin & Su, 2000).

The validity of U-series dating of carefully compact and wellselected, pure, crystallized cave calcites has been welldemonstrated (Ludwig al., 1992; et Schwarcz, 1992). The above-cited U-series date for the second flowstone layer may signal an early appearance of modern H. sapiens in southern China, if the stratigraphic relation between the flowstone layers and the hominid remains is established. However, the stratigraphic position of the Liujiang skeleton has remained unclear. In an effort to better understand the situation, we made a field investigation of the site in early 1998. Besides the previously reported ones, several more flowstone layers and other forms of speleothem formations were found intercalated in the depositional sequence. Calcite samples suitable for U-series dating were taken and analyzed. In light of the new temporal framework, careful study of the early reports relating to the context of the hominid stratigraphic skeleton and detailed field examinations of the extant depositional sequence were carried out to determine the most probable provenience of the hominid fossils. The results are presented in this paper.

Stratigraphy and sample positions

Tongtianyan is a labyrinthine cave system, in which the deposits are now preserved only in an area of $\sim 70 \text{ m}^2$ near the entrance and in the North Corridor, the remaining parts having been largely removed by fertilizer miners (Figure 2). Nevertheless, from the existing cross-section (Figure 3) and the residual materials on the walls and ceiling it is possible to reconstruct the stratigraphic correlation between the removed and preserved deposits.

Overall, the stratigraphic sequence can be divided into three main depositional

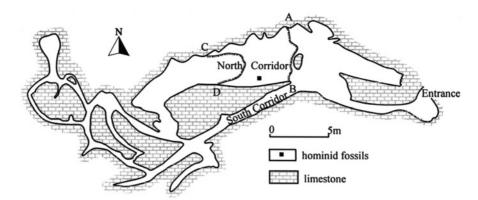


Figure 2. Plane figure of the Tongtianyan cave system. The area from the Entrance to the line AB is a zone where the deposits have been well preserved, while between AB and CD the deposits have been partly preserved, and beyond CD the deposits have been almost completely removed. The hominid skeleton probably came from a position some 2.5 m further into the cave from AB, near the southern wall and ~ 1.2 m below the capping flowstone.

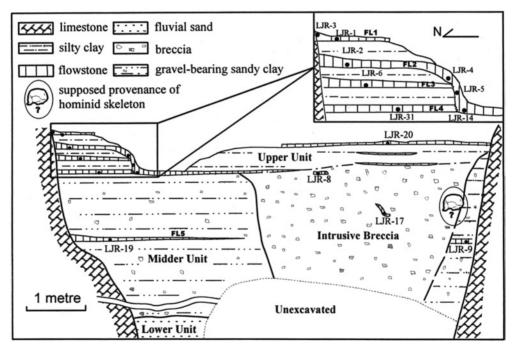


Figure 3. Sketch showing three depositional units and Refilling Breccia on the extant cross-section, which corresponds to the line AB in Figure 1. Samples for dating were collected from the five flowstone layers and other speleothem formations. Here the encircled skull denotes the probable provenience of the hominid skeleton.

units and a cone-shaped Refilling Breccia (Figure 3). The Upper Unit consists of silty clay sandwiched in flowstone layers with a total thickness of 60–90 cm. This unit may

be sub-divided into three levels. Level 1 is a capping flowstone layer (FL1) up to ~ 15 cm thick covering all of the deposits. This flowstone is mostly porous, friable and

poorly crystallized. However, localized sublayers of quite pure calcite can be found, from which samples suitable for U-series dating may be collected. Level 2 consists of 40-70 cm of silty clay, which is characterized by fine laminae, paucity of clasts and lack of carbonate cementation, indicating formation in stagnant water. A localized, thin and heavily contaminated flowstone layer lies in its middle. Level 3 is the second flowstone layer (FL2). Near the northern wall FL2 is quite pure, well crystallized and up to ~ 25 cm thick. It becomes thinner and less pure in the middle, and gradually degrades into calcrete near the southern wall. Seven samples were taken from this unit, of them LJR-1, 3 and 20 are from sub-layers of FL1, and LJR-2, 4, 5 and 14 are from different parts of FL2.

The Middle Unit is composed of a $\sim 5 \text{ m}$ fossiliferous, gravel-bearing thick and carbonate-cemented sandy clay. Being apparently uniform in lithologic composition, the subdivision of this unit awaits further sedimentological study. Near the northern wall, 0-15 cm below FL2, is the third flowstone layer (FL3), which is relatively pure, well crystallized and of a thickness up to ~ 12 cm. 20–50 cm lower still is the fourth flowstone layer (FL4). Both FL3 and FL4 come to an abrupt end ~ 1.5 m from the North Wall, the fractured zone being overlaid by the down-warping FL2. About 1 m below FL4 is the ~ 15 cm thick fifth flowstone layer (FL5). A total of four samples was taken from this unit-LJR-6 from FL3, LJR-31 from FL4, and LJR-9 and 19 from FL5.

The jagged fractures of FL3 and FL4 and a disconformity ~ 1.5 m further to the south provide evidence of a flood washout and re-depositional event. The Refilling Breccia, being ~ 3 m wide at the top and more than 1.5 m thick, cuts into the upper part of the Middle Unit (Figure 3). This loosely cemented breccia is composed mainly of flint and marl fragments, different in composition from the cave's limestone walls, but similar to nearby hills. Many of the gravels are irregular and angular, indicating their outside provenience and shortdistance transportation. As no signs of bedding can be recognized, the breccia was most probably accumulated in a relatively short span of time. LJR-8 is a small piece of broken flowstone mixed with gravels near the top of the Refilling Breccia. Some 1.2 m below FL1, at about the same depth as the claimed position of the hominid skeleton (Pei, 1965), a speleothem formation in a fissure was taken as LIR-17, its nature as a secondary calcite vein being established by its natural form, its conformity with the fissure, and the direction of its laminae.

Between lines AB and CD (Figure 2), there are remnant deposits, resembling those of the Middle Unit in lithologic composition, adhering to the upper walls and ceiling. It may be inferred that this section of the corridor was entirely filled before the washout event. We recovered several mammalian fossils, including two rhinoceros tooth fragments which were sampled as LJR-33 and 34, from remnant deposits on the ceiling and along the uppermost part of the South Wall respectively.

The Lower Unit, composed of more than 2 m of fluvial sands with lenses of clay, is situated at the base of the depositional sequence.

Results and discussions

Conventional alpha spectrometry (AS) was used to measure U-Th isotopic ratios (Ivanovich & Harmon, 1992). For better precision, six key samples were analyzed by one of us (JXZ) using thermal ionization mass spectrometric (TIMS) techniques (Edwards *et al.*, 1986/87). The U-Th isotopic ratios and derived age results using AS and TIMS are presented in Tables 1 and 2 respectively. The agreement between replicates and between AS and TIMS

Sample position	²³⁸ U(ppm)	²³⁰ Th/ ²³² Th	$^{234}{ m U}/^{238}{ m U}$	$^{230}{ m Th}/^{234}{ m U}$	²³⁰ Th age (ka)	$Corrected (ka) (^{230}Th/^{232}Th)_0 = 1$	$Corrected (ka)$ $(^{230}Th/^{232}Th)_0 = 2$
FL1	0.23	7.2	$1 \cdot 148 \pm 0 \cdot 017$	0.154 ± 0.007	18 ± 1	16 ± 1	13 ± 3
FLI	0.35	12.8	$1\!\cdot\!174\pm0\!\cdot\!014$	0.041 ± 0.003	$4\cdot 5\pm 0\cdot 3$	4.2 ± 0.4	3.9 ± 0.5
FLI	1.09	9.2	$1 \cdot 104 \pm 0 \cdot 015$	$0{\cdot}189\pm0{\cdot}006$	23 ± 1	20 ± 1	18 ± 2
FL2	0.18	26.6	$1\!\cdot\!121\pm0\!\cdot\!024$	$0{\cdot}467\pm0{\cdot}015$	68 ± 3	66 ± 4	64 ± 4
	0.18	32.3	$1\!\cdot\!090\pm0\!\cdot\!025$	$0{\cdot}476\pm0{\cdot}015$	70 ± 3	68 ± 4	66 ± 4
FL2	0.15	17.7	$1\!\cdot\!1110\pm0\!\cdot\!020$	$0{\cdot}506\pm0{\cdot}016$	76 ± 4	73 ± 4	69 ± 5
FL2	0.14	15.7	$1\!\cdot\!114\pm0\!\cdot\!026$	0.517 ± 0.016	78 ± 4	74 ± 5	71 ± 5
FL2	0.32	16.6	$1 \cdot 131 \pm 0 \cdot 027$	$0{\cdot}463\pm0{\cdot}015$	67 ± 3	64 ± 4	61 ± 5
RB	0.84	$18 \cdot 1$	$1\!\cdot\!124\pm0\!\cdot\!025$	0.744 ± 0.022	142 ± 11	138 ± 11	133 ± 11
RB	4.32	28.6	$1\!\cdot\!163\pm0\!\cdot\!016$	0.640 ± 0.016	108 ± 5	105 ± 5	103 ± 6
	3.65	22.7	$1\!\cdot\!163\pm0\!\cdot\!022$	$0{\cdot}682\pm0{\cdot}019$	120 ± 7	117 ± 7	113 ± 8
FL3	06-0	17.9	$1\!\cdot\!156\pm0\!\cdot\!018$	0.747 ± 0.017	142 ± 7	138 ± 8	133 ± 9
FL4	0.91	17.4	$1 \cdot 130 \pm 0 \cdot 021$	0.929 ± 0.030	250 ± 36	245 ± 36	240 ± 37
FL5	1.33	14.8	$1{\cdot}235\pm0{\cdot}018$	0.984 ± 0.022	289 ± 35	283 ± 39	276 ± 50
FL5	2.00	21.0	$1\!\cdot\!136\pm0\!\cdot\!019$	0.959 ± 0.027	282 ± 43	278 ± 43	273 ± 45
	ioactivity. The	ages are calcula	ated using program	m ISOPLOT/EX denote ren	of Ludwig (1999) licate analyses on	. Half-lives of ²³⁰ Th a	and ²³⁴ U are 75,380 same snecimen RR
		Sample position ²³⁸ U(ppm) FL1 0.23 FL1 0.35 FL1 0.35 FL1 0.48 FL2 0.18 FL2 0.14 FL3 0.90 FL4 1.33 FL5 2.00 FL5 2.00 FL5 2.00 FL5 2.00 S shown are in radioactivity. The restored we have 1 for the restored we hav	Sample position 238 U(ppm) 230 Th/FL1 0.23 7.2 FL1 0.35 12.8 FL1 0.35 12.8 FL2 0.18 26.6 FL2 0.18 25.6 FL2 0.18 32.3 FL2 0.18 32.3 FL2 0.14 15.7 FL2 0.14 15.7 FL2 0.14 15.7 FL2 0.14 15.7 FL2 0.92 17.9 FL3 0.90 17.9 FL4 0.91 17.9 FL5 1.33 14.8 FL5 2.00 21.0 FL5 2.00 21.0 S shown are in radioactivity. The ages are calculated and annucles and -1.0	Sample position 238 U(ppm) 230 Th/ 232 Th 234 U/ 238 UFL1 0.23 7.2 11.148 ± 0.017 FL1 0.35 12.8 1.174 ± 0.014 FL1 0.35 12.8 1.104 ± 0.024 FL2 0.18 $2.6.6$ 1.121 ± 0.024 FL2 0.18 $2.6.6$ 1.104 ± 0.026 FL2 0.14 $1.7.7$ 1.110 ± 0.027 FL2 0.14 $1.7.7$ 1.114 ± 0.026 FL2 0.14 $1.7.7$ 1.114 ± 0.026 FL2 0.914 $1.7.7$ 1.114 ± 0.026 FL2 0.914 $1.7.7$ 1.114 ± 0.027 RB 4.32 $2.8.6$ 1.131 ± 0.027 RB 4.32 $2.2.7$ 1.163 ± 0.016 FL3 0.90 $1.7.9$ 1.156 ± 0.018 FL4 0.91 $1.7.4$ 1.130 ± 0.021 FL3 0.90 $1.7.9$ 1.156 ± 0.018 FL4 0.91 $1.7.4$ 1.235 ± 0.016 FL5 1.03 $1.4.8$ 1.235 ± 0.018 FL5 2.00 21.0 1.136 ± 0.021 FL6 0.91 $1.7.4$ 1.235 ± 0.018 FL5 2.00 21.0 1.136 ± 0.021 FL5 2.00 21.0 1.136 ± 0.021 FL5 2.00 <t< td=""><td>Sample position$^{238}U(ppm)$$^{230}Th/^{232}Th$$^{234}U/^{238}U$$^{230}Th/^{234}U$FL1$0.23$$7.2$$11.148 \pm 0.017$$0.154 \pm 0.003$FL1$0.35$$12.8$$11.74 \pm 0.014$$0.041 \pm 0.003$FL1$0.35$$12.8$$11.104 \pm 0.015$$0.189 \pm 0.0015$FL2$0.18$$26.6$$11.101 \pm 0.025$$0.476 \pm 0.015$FL2$0.18$$32.3$$10.09 \pm 0.025$$0.476 \pm 0.015$FL2$0.16$$17.7$$11.10 \pm 0.026$$0.015 \pm 0.015$FL2$0.16$$17.7$$11.114 \pm 0.026$$0.015$FL2$0.16$$17.7$$11.114 \pm 0.026$$0.016$FL2$0.14$$15.7$$11.114 \pm 0.026$$0.016$FL2$0.946 \pm 10.027$$0.463 \pm 0.016$FL2$0.946 \pm 11.74$$11.74 \pm 1.124 \pm 0.026$$0.744 \pm 0.022RB4.32$$28.6$$11.163 \pm 0.022$$0.682 \pm 0.016$FL3$0.90$$17.9$$11.63 \pm 0.022$$0.682 \pm 0.016$FL3$0.90$$17.9$$11.63 \pm 0.022$$0.682 \pm 0.016$FL4$0.91$$17.9$$11.134 \pm 0.022$$0.747 \pm 0.0176$FL3$0.90$$17.9$$11.63 \pm 0.022$$0.682 \pm 0.016$FL3$0.91$$17.9$$11.134 \pm 0.022$$0.747 \pm 0.0176$FL2$0.91$$17.93 \pm 0.022$$0.747 \pm 0.0126$$0.747 \pm 0.0226$FL3$0.90$$17.9$$11.63 \pm 0.022$$0.984 \pm 0.0226$FL4$0.91$$17.4$<t< td=""><td>Sample position$^{238}U(ppm)$$^{230}Th/^{232}Th$$^{234}U/^{238}U$$^{230}Th/^{234}U$$^{230}Th/^{234}U$$^{230}Th/^{234}U$$^{230}Th/^{234}U$FL1$0.23$$7.2$$11.148 \pm 0.017$$0.154 \pm 0.007$$18 \pm 1$FL1$0.35$$12.8$$11.74 \pm 0.014$$0.0013$$45 \pm 0.03$FL1$1.09$$9.2$$11.121 \pm 0.024$$0.467 \pm 0.015$$68 \pm 3$FL2$0.18$$26.6$$11.121 \pm 0.026$$0.476 \pm 0.015$$76 \pm 4$FL2$0.16$$17.7$$11.114 \pm 0.026$$0.576 \pm 0.015$$76 \pm 3$FL2$0.14$$15.7$$11.114 \pm 0.026$$0.576 \pm 0.015$$76 \pm 3$FL2$0.16$$11.21 \pm 0.027$$0.463 \pm 0.015$$76 \pm 3$FL2$0.14$$15.7$$11.114 \pm 0.026$$0.744 \pm 0.022$$142 \pm 11RB4.32$$28.6$$11.131 \pm 0.027$$0.463 \pm 0.016$$108 \pm 5$FL2$0.914$$18.1$$1.124 \pm 0.026$$0.744 \pm 0.022$$142 \pm 7$FL3$0.90$$17.9$$11.63 \pm 0.022$$0.682 \pm 0.019$$120 \pm 7$FL3$0.916$$1.163 \pm 0.022$$0.744 \pm 0.022$$142 \pm 7$FL3$0.90$$17.9$$1.163 \pm 0.022$$0.744 \pm 0.022$$142 \pm 7$FL3$0.916$$0.940 \pm 0.022$$0.940 \pm 0.017$$142 \pm 7$FL3$0.916$$1.032 \pm 0.018$$0.929 \pm 0.022$$250 \pm 36$FL3$0.916$$0.922 \pm 0.018$$0.929 \pm 0.022$$250 \pm 36$FL4</td><td></td></t<></td></t<>	Sample position $^{238}U(ppm)$ $^{230}Th/^{232}Th$ $^{234}U/^{238}U$ $^{230}Th/^{234}U$ FL1 0.23 7.2 11.148 ± 0.017 0.154 ± 0.003 FL1 0.35 12.8 11.74 ± 0.014 0.041 ± 0.003 FL1 0.35 12.8 11.104 ± 0.015 0.189 ± 0.0015 FL2 0.18 26.6 11.101 ± 0.025 0.476 ± 0.015 FL2 0.18 32.3 10.09 ± 0.025 0.476 ± 0.015 FL2 0.16 17.7 11.10 ± 0.026 0.015 ± 0.015 FL2 0.16 17.7 11.114 ± 0.026 0.015 FL2 0.16 17.7 11.114 ± 0.026 0.016 FL2 0.14 15.7 11.114 ± 0.026 0.016 FL2 0.946 ± 10.027 0.463 ± 0.016 FL2 0.946 ± 11.74 $11.74 \pm 1.124 \pm 0.026$ 0.744 ± 0.022 RB 4.32 28.6 11.163 ± 0.022 0.682 ± 0.016 FL3 0.90 17.9 11.63 ± 0.022 0.682 ± 0.016 FL3 0.90 17.9 11.63 ± 0.022 0.682 ± 0.016 FL4 0.91 17.9 11.134 ± 0.022 0.747 ± 0.0176 FL3 0.90 17.9 11.63 ± 0.022 0.682 ± 0.016 FL3 0.91 17.9 11.134 ± 0.022 0.747 ± 0.0176 FL2 0.91 17.93 ± 0.022 0.747 ± 0.0126 0.747 ± 0.0226 FL3 0.90 17.9 11.63 ± 0.022 0.984 ± 0.0226 FL4 0.91 17.4 <t< td=""><td>Sample position$^{238}U(ppm)$$^{230}Th/^{232}Th$$^{234}U/^{238}U$$^{230}Th/^{234}U$$^{230}Th/^{234}U$$^{230}Th/^{234}U$$^{230}Th/^{234}U$FL1$0.23$$7.2$$11.148 \pm 0.017$$0.154 \pm 0.007$$18 \pm 1$FL1$0.35$$12.8$$11.74 \pm 0.014$$0.0013$$45 \pm 0.03$FL1$1.09$$9.2$$11.121 \pm 0.024$$0.467 \pm 0.015$$68 \pm 3$FL2$0.18$$26.6$$11.121 \pm 0.026$$0.476 \pm 0.015$$76 \pm 4$FL2$0.16$$17.7$$11.114 \pm 0.026$$0.576 \pm 0.015$$76 \pm 3$FL2$0.14$$15.7$$11.114 \pm 0.026$$0.576 \pm 0.015$$76 \pm 3$FL2$0.16$$11.21 \pm 0.027$$0.463 \pm 0.015$$76 \pm 3$FL2$0.14$$15.7$$11.114 \pm 0.026$$0.744 \pm 0.022$$142 \pm 11RB4.32$$28.6$$11.131 \pm 0.027$$0.463 \pm 0.016$$108 \pm 5$FL2$0.914$$18.1$$1.124 \pm 0.026$$0.744 \pm 0.022$$142 \pm 7$FL3$0.90$$17.9$$11.63 \pm 0.022$$0.682 \pm 0.019$$120 \pm 7$FL3$0.916$$1.163 \pm 0.022$$0.744 \pm 0.022$$142 \pm 7$FL3$0.90$$17.9$$1.163 \pm 0.022$$0.744 \pm 0.022$$142 \pm 7$FL3$0.916$$0.940 \pm 0.022$$0.940 \pm 0.017$$142 \pm 7$FL3$0.916$$1.032 \pm 0.018$$0.929 \pm 0.022$$250 \pm 36$FL3$0.916$$0.922 \pm 0.018$$0.929 \pm 0.022$$250 \pm 36$FL4</td><td></td></t<>	Sample position $^{238}U(ppm)$ $^{230}Th/^{232}Th$ $^{234}U/^{238}U$ $^{230}Th/^{234}U$ $^{230}Th/^{234}U$ $^{230}Th/^{234}U$ $^{230}Th/^{234}U$ FL1 0.23 7.2 11.148 ± 0.017 0.154 ± 0.007 18 ± 1 FL1 0.35 12.8 11.74 ± 0.014 0.0013 45 ± 0.03 FL1 1.09 9.2 11.121 ± 0.024 0.467 ± 0.015 68 ± 3 FL2 0.18 26.6 11.121 ± 0.026 0.476 ± 0.015 76 ± 4 FL2 0.16 17.7 11.114 ± 0.026 0.576 ± 0.015 76 ± 3 FL2 0.14 15.7 11.114 ± 0.026 0.576 ± 0.015 76 ± 3 FL2 0.16 11.21 ± 0.027 0.463 ± 0.015 76 ± 3 FL2 0.14 15.7 11.114 ± 0.026 0.744 ± 0.022 142 ± 11 RB 4.32 28.6 11.131 ± 0.027 0.463 ± 0.016 108 ± 5 FL2 0.914 18.1 1.124 ± 0.026 0.744 ± 0.022 142 ± 7 FL3 0.90 17.9 11.63 ± 0.022 0.682 ± 0.019 120 ± 7 FL3 0.916 1.163 ± 0.022 0.744 ± 0.022 142 ± 7 FL3 0.90 17.9 1.163 ± 0.022 0.744 ± 0.022 142 ± 7 FL3 0.916 0.940 ± 0.022 0.940 ± 0.017 142 ± 7 FL3 0.916 1.032 ± 0.018 0.929 ± 0.022 250 ± 36 FL3 0.916 0.922 ± 0.018 0.929 ± 0.022 250 ± 36 FL4	

site
50
ujia
the Liu
the
from
Ĵ,
les
du
sa
them sam
oth
elec
spe
s uo
/ses on
lys
analy
þ
J ²³⁴
LI P
230
ric
trometri
u 0.
cti
spe
ha
- 🔒
A
Table 1
Tabl
L

in the second column refers to the Refiling Breccia. Detrial Theoreted ages are calculated assuming that the ²³⁸U-²³⁴U-²³⁰Th systematics are in secular equilibrium and detrital (230 Th)₀=1.0 ± 0.5 and 2.0 ± 1.0, respectively.

hominid site
Liujiang
s from
on speleothem
uo
analyses
²³⁰ Th/ ²³⁴ U
TIMS
Table 2

Sample number	ample number Sample position	²³⁸ U (ppm)	²³⁰ Th/ ²³² Th	²³⁴ U/ ²³⁸ U	$^{230}{ m Th}/^{234}{ m U}$	²³⁰ Th age (ka)	Corrected (ka) $(^{230}Th/^{232}Th)_0 = 1$	Corrected (ka) $(^{230}Th/^{232}Th)_0 = 2$
LJR-1	FL1	0.1933	7·39	$1 \cdot 1696 \pm 0 \cdot 0034$	0.1535 ± 0.0020	18.0 ± 0.3	$15\cdot8\pm1\cdot1$	13.5 ± 2.3
LJR2-1	FL2	0.3052	31.7	$1 \cdot 2079 \pm 0 \cdot 0029$	0.4411 ± 0.0024	$62 \cdot 1 \pm 0 \cdot 5$	60.6 ± 0.8	$59 \cdot 1 \pm 1 \cdot 4$
LJR2-2		0.1195	38.6	$1 \cdot 1535 \pm 0 \cdot 0035$	0.4521 ± 0.0022	$64{\cdot}4\pm0{\cdot}5$	$63 \cdot 2 \pm 0 \cdot 7$	$61 \cdot 9 \pm 1 \cdot 2$
LJR2-3(i)		0.1025	23.8	$1 \cdot 1452 \pm 0 \cdot 0026$	0.4805 ± 0.0022	70.0 ± 0.5	67.9 ± 1.1	$65 \cdot 7 \pm 2 \cdot 0$
(ii)		0.1035	27.1	$1 \cdot 1399 \pm 0 \cdot 0028$	0.4781 ± 0.0035	69.6 ± 0.7	$67{\cdot}7\pm1{\cdot}1$	$65 \cdot 8 \pm 1 \cdot 9$
LJR-6(i)	FL3	0.7303	16.6	$1 \cdot 1287 \pm 0 \cdot 0023$	0.7866 ± 0.0047	160 ± 2	154 ± 3	149 ± 4
(ii)		0.7812	20.1	$1 \cdot 1242 \pm 0 \cdot 0031$	0.8722 ± 0.0050	155 ± 2	151 ± 3	147 ± 4
LJR-8(i)	RB	0.6859	23.6	$1 \cdot 1306 \pm 0 \cdot 0031$	0.7349 ± 0.0026	139 ± 1	135 ± 2	132 ± 3
(ii)		0.6621	24.5	$1 \cdot 1362 \pm 0 \cdot 0034$	0.7527 ± 0.0045	145 ± 2	142 ± 2	139 ± 3
LJR-31	FL4	0.7247	17.5	$1 \cdot 1541 \pm 0 \cdot 0034$	0.9080 ± 0.0072	228 ± 6	223 ± 7	218 ± 10

U-Th isotopic analyses were carried out on a VG Sector-54. Except that errors are 26, other items are the same as in Table 1.

measurements, and the conformity of the dates with the stratigraphic sequence indicate overall reliability of the measurements.

The dates on FL1 indicate that this flowstone laver was formed between 4 and 20 ka (Tables 1 and 2). Five analyses on four samples from FL2 gave consistent AS results (Table 1). The specimen of LJR-2 for TIMS was a slice from FL2, sub-samples LJR-2-1, -2-2 and -2-3 representing the upper, middle and lower parts respectively. Their TIMS U-series dates indicate that FL2 was formed between 61 ± 1 and 68 ± 1 ka (Table 2), the latter marking the minimum age of the underlying Refilling Breccia. Replicated TIMS determinations on LJR-6 from FL3 and on LJR-8 from the calcite fragment gave consistent dates with mean values at 153 ± 2 and 139 ± 4 ka (Table 2), setting the earliest limits for the washout event and for the topmost part of the Refilling Breccia respectively. The replicated AS analyses of LJR-17, from the calcite vein cross-cutting the middle part of the breccia, yield a mean age of 111 ± 4 ka, indicating that the horizon was formed no later than this date (Table 1). The Refilling Breccia is thus securely bracketed between 68 and 153 ka. If we take into account its presumably rapid formation, as shown by the lack of stratification, its best age estimate is between 111 and 139 ka.

As mentioned above, the stratigraphic position of the Liujiang skeleton has been clouded with uncertainty. There are two early reports that relate the circumstances in which the hominid skeleton was found. Youheng Li, the first geologist to arrive at the site, was told that the human and *Ailuropoda* skeletons were "embedded in the deposits of unconsolidated breccia", while other mammalian fossils were in the "consolidated yellowish deposits" (cited by Woo, 1959). Having also personally visited the cave in 1958 and 1960, Pei (1965) divided the then exposed depositional sequence under the capping flowstone into upper and

lower layers separated by a flowstone layer. The upper layer consists of grayish-yellow sandy clay containing few fossils, and the lower one of reddish-yellow, fossiliferous sandy clay containing limestone and flint gravels. The human and *Ailuropoda* skeletons were retrieved from the lower part of the lower layer, ~ 1.2 m below the capping flowstone (Pei, 1965).

The accounts of Li and Pei were based partly on information provided by the fertilizer miners who made the discovery and partly on their own field observation. The veracity of Li's account is shown by the precise correspondence between its "unconsolidated breccia" and "consolidated yellowish deposits", on the one hand, and the Refilling Breccia and Middle Unit in the stratigraphy presented here. Similarly, Figure 8 in Pei (1965) matches quite closely to the extant cross-section. So these earlier accounts appear to be basically sound, although some imprecision might have resulted from the fact that the discovery was made by non-specialists and from the lack of stratigraphic study. The absence of any breccia formation in Pei's account is probably a misreading. To judge by its scale on the present-day cross-section, it seems hardly possible that the Refilling Breccia was entirely missing from the sequence during Pei's time, which would have been ~ 2.5 m further into the cave. Most probably Pei failed to distinguish the Refilling Breccia from the primarily deposited Middle Unit. Our experience tells us that without detailed studies of the stratigraphy it is possible to make such an error. Initially, we were also confused by the lateral compositional difference along the profile and tended to consider it as a facies change.

If we accept the possible discrepancy in Pei's account, the association of the hominid fossils with the Refilling Breccia seems the most plausible (Woo, 1959). This would date them to 68–153 ka, and more likely to 111–139 ka. However, the possibility that

Sample	²³⁸ U (ppm)	²³⁰ Th/ ²³² Th	$^{234}U/^{238}U$	230Th/234U	²³⁰ Th age (ka)	²²⁷ Th/ ²³⁰ Th	²²⁷ Th age (ka)
LJR-33 LJR-34	91·6 240	223 307	$\begin{array}{c} 1{\cdot}472\pm 0{\cdot}023\\ 1{\cdot}472\pm 0{\cdot}024 \end{array}$	$\begin{array}{c} 0{\cdot}648 \pm 0{\cdot}022 \\ 0{\cdot}836 \pm 0{\cdot}023 \end{array}$	$\begin{array}{c} 106\pm 6\\ 167\pm 11 \end{array}$	$\begin{array}{c} 0{\cdot}0454\pm 0{\cdot}0023\\ 0{\cdot}0417\pm 0{\cdot}0009 \end{array}$	$87^{+19}_{-16}\\111^{+13}_{-11}$

Table 3 ²³⁰Th/²³⁴U and ²²⁷Th/²³⁰Th dating of two rhinoceros teeth fragments from the Liujiang site

All errors are $\pm 1\sigma$.

the hominid fossils were included in the carbonate-cemented sandy clay of the Middle Unit cannot be excluded. In this case the hominid fossils would be older than 153 ka as defined by the overlying FL3. This date, though seemingly anomalous, is compatible with a recent claim that BC1, a modern hominid cranial vault from Border Cave, South Africa, may be as old as 170 ka (Grün & Beaumont, 2001).

In addition, we note that both the reports point to the association of the hominid fossils with limestone and flint gravels (Woo, 1959; Pei, 1965). Moreover, Pei (1965) pinpointed a position in the lower part of the lower layer, ~ 1.2 m below the capping flowstone as the provenience of the hominid skeleton. It seems highly unlikely that the human remains were buried in the silty clay of the Upper Unit, which ranges in age from 20 to 61 ka, or in the fluvial sands of the Lower Unit, which is older than 280 ka. This argument is supported by the observation that traces of calcrete are still found adhering to the orbits, external auditory meatus and endocranial cavity of the hominid cranium, and the ribs, vertebral column and medullary cavities of the femora are still heavily coated with calcrete matrix. This indicates that their provenience was the calcified Middle Unit or Refilling Breccia, rather than the carbonate-free Upper or Lower Units.

Li (Woo, 1959) and Pei (1965) agreed that most of the non-hominid mammalian fossils were derived from the consolidated sandy clay. The dates from FL3, FL4 and FL5 indicate that the Middle Unit was formed from >280 to 153 ka. Such an early and lengthy time interval explains the "aberrant" U-series dates on fossil teeth previously reported by Yuan et al. (1986). Using two U-series methods (Shen, 1996), we have dated the two rhinoceros teeth fragments, LJR-33 and 34. The ²³⁰Th/²³⁴U and ²²⁷Th/²³⁰Th isotopic ratios and age results are presented in Table 3. These dates, being in the range of 167 ± 11 and 87^{+19}_{-16} ka, are comparable with those of Yuan et al. (1986), and lend support to the observation that the residual deposits on walls and ceiling are remnants of the Middle Unit. Tongtianyan has hitherto been widely regarded as a type locality for the Late Pleistocene Ailuropoda-Stegodon fauna (Pei, 1965; Huang, 1979). However, the present results demonstrate that the Liujiang mammalian assemblage is in fact late Middle Pleistocene in age. An important revision of the chronology of correlated sites in southern China is required.

The above-cited dates seem surprisingly old in view of previous age estimates for the Liujiang hominid (Stringer, 1988; Wu, 1988; Brown, 1998; Rightmire, 1998; Jin & Su, 2000) and because up until now no specimens of unequivocal modern *H. sapiens* in China have been securely dated to more than 30 ka (Wu, 1989). However, supporting evidence for this older date is provided by chronological studies on two neighboring localities, Bailiandong and Ganqian (Tubo) Caves (Figure 1). Controlled excavations at the Bailiandong Cave led to the discovery of two hominid teeth, hundreds of stone artefacts, and a rich collection of mammalian fossils. The faunal composition of its lower strata is similar to that of Liujiang (Zhou, 1994). From Ganqian Cave a total of 17 hominid teeth have been found. The associated mammalian fossils, belonging to the Ailuropoda-Stegodon fauna, have been assigned to the Late Pleistocene (Li et al., 1984; Wang et al., 1999). The human teeth found at the two sites are similar to those of present-day Chinese and, hence, have been classified as modern H. sapiens (Li et al., 1984; Zhou, 1994; Wang et al., 1999). Using U-series methods, a flowstone layer overlying the hominid-bearing deposits at Bailiandong has been dated to ~ 160 ka (Shen et al., 2001a), while the capping flowstone layer at Ganqian gave an age of 94 ka (Shen et al., 2001b), both marking the minimum age for the hominid teeth. Recently, Pan et al. (2002) dated two fossil teeth from the Lianhua Cave in Zhenjiang, Jiangsu Province, where a human tooth attributed to late H. sapiens was found (Li et al., 1982). The results indicate that modern humans might have been present in lower reaches of the Yangtze River in eastern China at ~ 100 ka.

With well-developed superciliary arches, slightly receding forehead, small mastoid processes and weak muscular markings, the Liujiang hominid represents a fundamentally "modern" individual, retaining just a few primitive features (Woo, 1959). In spite of the controversy over whether it represents an early type of Mongoloid (Woo, 1959; Brown, 1998), its classification as a modern H. sapiens has not been challenged. The present age estimate for the site of Liujiang, together with those for Bailiandong, Ganqian and Lianhua caves, indicate that modern humans were living in China ~ 100 ka ago, broadly contemporaneous with their counterparts in Africa and south-western Asia. New age determinations for the Lake Mungo 3 human

skeleton from Australia are also considerably older than previously assumed (Thorne *et al.*, 1999). These results, taken together, seem too early for modern *H. sapiens* in East Asia to have arrived from Africa, even by a coastal route (Stringer, 2000). An even deeper root for African modern *H. sapiens*, or a much earlier and quicker migration into East Asia would need to be posited to conform with the out-of-Africa model.

While presenting chronological evidence for a much earlier presence of modern H. sapiens in southern China, this paper poses the following problems that require further study. First, the uncertain provenience of the Liujiang hominid fossils should be addressed. The U-Th dating of hominid fossils with nondestructive gamma spectrometry (Yokoyama & Nguyen, 1981) and of calcrete matrix on the fossils with TIMS (McDermott et al., 1996) are likely to shed light on this problem. Second, two important representatives of archaic H. sapiens in China, from the sites of Maba (Wu & Peng, 1959) and Xujiayao (Jia et al., 1979; Wu, 1980), have been dated to 125-139 (Yuan et al., 1986) and 104-125 ka (Chen et al., 1982) respectively. This means that the hominids from Liujiang, Bailiandong, Gangian and Lianhua Caves are now inferred to be broadly contemporaneous with, or even older than, these morphologically more primitive specimens. For the moment we are not sure whether the age of the Maba and Xujiayao finds on re-dating will be pushed earlier, or whether, as in the Levant, there was temporal overlap of two morphologically different hominid populations (Valladas et al., 1988; Schwarcz et al., 1988; Stringer et al., 1989; Mercier et al., 1993). The resolution of the abovementioned issues and further efforts to study other modern H. sapiens sites in China will contribute to clarifying the hotly debated issues concerning the origin, dispersal and evolution of our own species.

Conclusions

The stratigraphic sequence of the Liujiang hominid site can be divided into Upper, Middle and Lower Units together with a Refilling Breccia resulting from a washout and re-depositional event. The hominid fossils are likely to have come from the Refilling Breccia or from the primarily deposited Middle Unit. In the former case, which is more probable, they would date to not more recent than ~ 68 ka, but more likely to $\sim 111-139$ ka. Alternatively, they would be older than ~ 153 ka. In either case the Liujiang hominid is revealed as one of the earliest modern humans in East Asia, probably contemporaneous with the earliest known Levantine and African representatives.

The early presence of modern humans in China is supported by chronological studies on Bailiandong, Gangian (Tubo) and Lianhua Caves (Shen et al., 2001a,b; Pan et al., 2002). Taken together, these different lines of evidence indicate that, for the outof-Africa model to remain plausible, it would be necessary to demonstrate an even deeper root for African modern H. sapiens, or an earlier and quicker migration into East Asia. In the absence of evidence for either or both, a rethinking of the out-of-Africa model would be required. On the other hand, the chronology of the Maba and Xujiayao archaic H. sapiens hominids should be restudied to explore the issue of a possible coexistence in China of two distinct hominid populations or species in the late Middle Pleistocene or early Late Pleistocene.

Acknowledgements

This project has been jointly supported by the National Natural Science Foundation of China (40073020), the L. S. B. Leakey Foundation (1998/99 general grant) and the Wenner-Gren Foundation (Gr. 6501). TIMS U-series analyses were supported by grants from the Australian Research Council. We thank the government of Guangxi Zhuang Autonomous Region for permission and the Museum of Liuzhou City for assistance with fieldwork. Dr Susan Anton is thanked for informing us about the calcrete deposits on the hominid fossils, Professor Weiwen Huang for helping us in verification, and graduate students of the first author for performing chemical analyses.

References

- Brown, P. (1998). The first Mongoloids?: another look at Upper Cave 101, Liujiang and Minatogawa 1. *Acta Anthrop. Sin.* 17, 255–275.
- Chen, T. M., Yuan, S. X., Gao, S. J., Wang, L. X. & Zhao, G. Y. (1982). Uranium series dating of Xujiayao (Hsü-Chia-Yao) site. *Acta Anthrop. Sin.* 1, 91–95.
- Edwards, R. L., Chen, J. H. & Wasserburg, G. J. (1986/87). ²³⁴U-²³⁸U-²³⁰Th systematics and the precise measurement of time over past 500,000 years. *Earth Planet. Sci. Lett.* **81**, 175–192.
- Grün, R. & Stringer, C. B. (1991). Electron spin resonance dating and the evolution of modern humans. *Archaeometry* **33**, 153–199.
- Grün, R. & Beaumont, P. (2001). Border Cave revisited: a revised ESR chronology. *J. hum. Evol.* 40, 467–482.
- Grün, R., Beaumont, P. B. & Stringer, C. B. (1990a). ESR dating evidence for early modern humans at Border Cave in South Africa. *Nature* 344, 537–539.
- Grün, R., Shackleton, N. J. & Deacon, H. J. (1990b). Electron-spin-resonance dating of tooth enamel from Klasies River Mouth Cave. Curr. Anthrop. 31, 427–432.
- Huang, W. B. (1979). On the age of the cave-faunas of South China. Vert. PalAs. 17, 327–343.
- Ivanovich, M. & Harmon, R. S. (1992). Uranium-series Disequilibrium: Application to Earth, Marine, and Environmental Sciences (2nd edn). Oxford: Clarendon Press.
- Jia, L. P., Wei, Q. & Li, C. R. (1979). Report on the excavation of the Hsuchiayao Man site in 1976. *Vert. PalAs.* 17, 277–293.
- Jin, L. & Su, B. (2000). Natives or immigrants: modern human origin in East Asia. Nature Rev. Genet. 1, 126–133.
- Li, W. M., Zhang, Z. F., Gu, Y. M., Lin, Y. P. & Yan, F. (1982). A fauna from Lianhua cave, Dantu, Jiangsu. Acta Anthrop. Sin. 1, 169–179.
- Li, Y. H., Wu, M. L., Peng, S. L. & Zhou, S. B. (1984). Human tooth fossils and some mammalian

remains from Tubo, Liujiang, Guangxi. Acta Anthrop. Sin. 3, 322–329.

- Ludwig, K. R. (1999). Users manual for Isoplot/Ex version 2, a geochronological toolkit for Microsoft Excel. *Special Publications* v. 1a, Berkeley, CA: Berkeley Geochronology Center.
- Ludwig, K. R., Simmons, K. R., Szabo, B. J., Winograd, I. J., Landwehr, J. M., Riggs, A. C. & Hoffman, R. J. (1992). Mass-spectrometric ²³⁰Th-²³⁴U-²³⁸U dating of the Devils Hole calcite vein. *Science* 258, 284–287.
- McDermott, F., Stringer, C. B., Grün, R., Williams, C. T., Din, V. K. & Hawkesworth, C. J. (1996). New Late-Pleistocene uranium-thorium and ESR dates for the Singa hominid (Sudan). *J. hum. Evol.* 31, 507–516.
- Mercier, N., Valladas, H., Bar-Yosef, O., Vandermeersch, B., Stringer, C. B. & Joron, J.-L. (1993). Thermoluminescence date for the Mousterian burial site of Es-Skhul, Mt. Carmel. *J. Archaeol. Sci.* 20, 169–174.
- Pan, Y. J., Shen, G. J. & Fang, Y. S. (2002). U-series dating on fossil teeth from Lianhua cave in Zhenjiang, Jiangsu, eastern China. *Acta Anthrop. Sin.* 21, 155–157.
- Pei, W. Z. (1965). Excavation of Liucheng Gigantopithecus Cave and exploration of other caves in Guangxi. In Institute of Vertebrate Paleontology and Paleoanthropology, Academia Sinica, Memoir No. 7, pp. 1–54. Beijing: Science Press.
- Rae, A., Hedges, R. & Ivanovich, M. (1989). Further studies for uranium-series dating of fossil bones. *Appl. Geochem.* 4, 331–337.
- Rightmire, G. P. (1998). The first anatomically advanced humans from South Africa and the Levant. In (P. V. Tobias & K. Omoto, Eds) *The Origins and Past of Modern Humans, Towards Reconciliation*, pp. 126–138. Singapore: World Scientific.
- Schwarcz, H. P. (1992). Uranium-series dating and the origin of modern man. *Phil. Trans. R. Soc. Lond. B* 337, 131–137.
- Schwarcz, H. P., Grün, R., Vandermeersch, B., Bar-Yosef, O., Valladas, H. & Tchernov, E. (1988). ESR dates for the hominid burial site of Qafzeh in Israel. *J. hum. Evol.* 17, 733–737.
- Shen, G. J. (1996). ²²⁷Th/²³⁰Th dating method, methodology and application to Chinese speleothem samples. *Quat. Sci. Rev.* (*Quat. Geochronol.*) 15, 699–707.
- Shen, G. J. & Wang, J. Q. (2000). Chronological studies on Chinese Middle-Late Pleistocene hominid sites, actualities and prospects. *Acta Anthrop. Sin.* 19 (Suppl), 279–284.
- Shen, G. J., Wang, J. Q., Xu, B. X., Kuang, Y. & Zhao, J. X. (2001a). U-series dating of Bailiandong site in Liuzhou, Guangxi, South China. *J. Stratigraphy* 25, 325–330.
- Shen, G. J., Wang, W., Wang, Q. & Pan, Y. J. (2001b). U-series dating of hominid site Ganqian Cave at Tubo, Liujiang, Guangxi in South China. Acta Anthrop. Sin. 20, 238–244.

- Stringer, C. B. (1988). The dates of Eden. *Nature* **331**, 565–566.
- Stringer, C. B. (1994). Out of Africa—a personal history. In (M. N. Nitecki & D. V. Nitecki, Eds) Origins of Anatomically Modern Humans, pp. 75–84. Boston: Jones & Bartlett.
- Stringer, C. B. (2000). Coasting out of Africa. *Nature* 405, 24–27.
- Stringer, C. B., Grün, R., Schwarcz, H. P. & Goldberg, P. (1989). ESR dates for the hominid burial site of Es Skhul in Israel. *Nature* 338, 756–758.
- Taylor, R. E. (1996). Radiocarbon dating of bone: to collagen and beyond. In (R. E. Taylor, A. Long & R. Kra, Eds). Radiocarbon after Four Decades, an Interdisciplinary Perspective, pp. 375–402. New York: Springer-Verlag.
- Thorne, A., Grün, R., Mortimer, G., Spooner, N. A., Simpson, J. J., McCulloch, M., Taylor, L. & Curnoe, D. (1999). Australia's oldest human remains: age of the Lake Mungo 3 skeleton. *J. hum. Evol.* 36, 591–612.
- Valladas, H., Reyss, J. L., Joron, J. L., Valladas, G., Bar-Yosef, O. & Vandermeersch, B. (1988). Thermoluminescence dating of Mousterian 'Proto-Cro-Magnon' remains from Israel and the origin of modern man. *Nature* 331, 614–616.
- Wang, W., Huang, Q. S. & Zhou, S. B. (1999). New found human tooth fossils in Tubo, Liujiang, Guangxi. Longgupo Prehistoric Culture 1, 104–108.
- Wintle, A. G. (1996). Archaeologically-relevant dating techniques for the next century. J. Archaeol. Sci. 23, 123–138.
- Wolpoff, M., Hawks, J., Frayer, D. W. & Hunley, K. (2001). Modern human ancestry at the peripheries: a test of the replacement theory. *Science* 291, 293– 297.
- Wolpoff, M., Wu, X. Z. & Thorne, A. (1984). Modern Homo sapiens: A general theory of hominid evolution involving the fossil evidence from East Asia. In (F. Smith & F. Spencer, Eds) The Origins of Modern Humans, pp. 411–483. New York: Alan R. Liss.
- Woo, J. K. (Wu, R. K.) (1959). Human fossils found in Liukiang, Kwangsi, China. Vert. PalAs. 3, 109– 118.
- Wu, M. L. (1980). Human fossils discovered at Xujiayao site in 1977. Vert. PalAs. 18, 227–238.
- Wu, R. K. (1989). Paleoanthropology. Beijing: Cultural Relics Publishing House.
- Wu, R. K. & Peng, R. C. (1959). Fossil human skull of early Paleo-anthropic stage found at Mapa, Shaokuan, Kwangtung Province. *Vert. PalAs.* 1, 159–163.
- Wu, X. Z. (1988). The relationship between upper Palaeolithic human fossils of China and Japan. Acta Anthrop. Sin. 7, 235–238.
- Wu, X. Z. (1999). Chinese human paleontological study in 20th century and prospects. *Acta Anthrop. Sin.* 18, 165–175.
- Yokoyama, Y. & Nguyen, H. V. (1981). Datation directe de l'Homme de Tautavel par la spectrométrie gamma, non destructive, du crâne humain fossile

Arago XXI. C. r. Acad. Sci., Paris, Série III 292, 741-744.

- Yuan, S. X., Chen, T. M. & Gao, S. J. (1986). Uranium series chronological sequence of some Palaeolithic sites in South China. Acta Anthrop. Sin. 5, 179–190.
- Zhou, G. X. (1994). A further study of Bailiandong site. In (G. X. Zhou, Ed.) International Symposium on Relationship between Chinese and Japanese Ancient Men and Prehistoric Cultures, pp. 203–264. Beijing: China International Radio Press.